

TOMATO PRODUCTION IN AQUAPONICS: MASS BALANCE AND NUTRIENT **RECYCLING IN NFT CHANNELS, RAFT CULTURE AND DRIP IRRIGATION SYSTEMS**



Zala Schmautz*, Alex Mathis, Andreas Graber

Research Unit Ecological Engineering, Institute for Natural Resource Sciences, ZHAW, Switzerland

Introduction

Aquaponic offers an option for a sustainable food production system, combining hydroponic with aquaculture in a symbiotic relationship [1], as fish feed provides most of the nutrients required for plant growth. The nutrient-rich water is pumped through the hydroponics part of the system, where plants use aquaculture waste metabolites for growth and thereby clean the water, which flows back to the aquaculture component for reuse [2]. Nutrient removal from aquaculture effluents is essential to protect receiving natural waters from eutrophication. Using an aquaponic system is an excellent way to achieve this, make use of aquaculture wastewater by providing fertilizer to agricultural crops and thus save water [3].

Purpose

The purpose of this study was twofold:

- 1. Analyze nutrient flows in Aquaponic by calculating a mass balance for C,N,P,K,Ca,Fe.
- 2. Compare tomato production in three different hydroponic sub-systems (NFT = nutrient film technique, raft culture and drip irrigation).

Examining the distribution and potential losses of nutrients will deliver new insights about the nutrient flows in Aquaponics and efficiency of the tested plant systems. Would it be possible to use aquaculture effluents for drip irrigation systems currently used in the horticulture industry worldwide without having to change the these systems? This would open new doors for Aquaponics.

Methods

SYSTEM SETUP: Three identical Aquaponic RAS systems were installed in a foliar greenhouse at the ZHAW Campus in Waedenswil, covering 250 m² in total. Each system was composed of a fish tank, drum filter, moving bed biofilter, oxygenation cone, and three hydroponic systems (Figure 2). Total system water was 4.7m³. Three different hydroponic sub-systems (NFT channel, raft system and drip irrigation) were compared. Tomato seedlings were planted on 31 March 2014, mass balance recording started on 11 June and will continue until 5 November. 300 tilapia were stocked to each system, feed input being 600-1200 g daily. Each plant channel hosted 7 tomato plants with 22

[4] and fertilizers added to the biofilter during the following days.

Tomato harvest

Weight per tomato

of pumping energy but worked without any technical problems so far.

No. of tomatoes

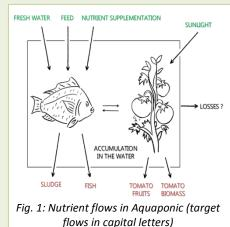
Interim Results: Average harvest per week

Data for one system covering 7.9 m² of greenhouse

Total tomato harvest 11 June - 18 August (69 days)

Average removed green biomass per week

branches and old leaves weekly.



RAFT BASIN

5,570 g

21.4 g

248

77.9 kg

3.39 kg

262

79.7 kg

3.04 kg

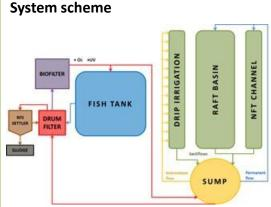
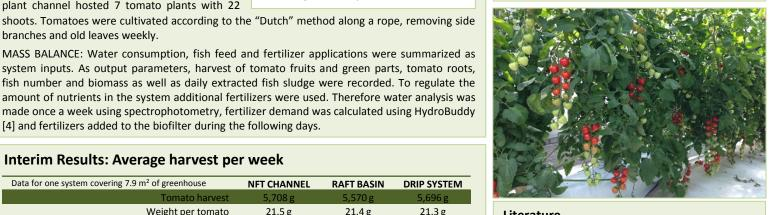


Fig. 2: Aquaponic RAS system setup in summer 2014



Literature

[1] Rakocy E, Masser P, Losordo M (2006): Recirculating Aquaculture Tank Production Systems: Aquaponics-Integrating Fish and Plant Culture. SRAC Publication No. 454.

[2] Rakocy JE, Bailey DS, Shultz RC and Thoman ES (2004): Update on tilapia and vegetable production in the UVI aquaponic system. In: New Dimensions on Farmed Tilapia: Proc 6th Intl. Symposium on Tilapia in Aquaculture: 12-16. [3] Endut A, Jusoh A, Ali N and Wan Nik WB (2012): Nutrient removal from aquaculture wastewater by vegetable production in aquaponics recirculation system. Desalination and Water Treatment, 32(1-3): 422 - 430.

Average fresh water input was 0.55 m³/week (1.6% of system volume/day). In NFT channels part

NFT CHANNEL

5,708 g

21.5 g

254

79.9 kg

3.04 kg

[4] freeware tool from http://scienceinhydroponics.com